# ICCED 2020 Muslih.pdf

**Submission date:** 29-Sep-2022 03:24PM (UTC+0700)

**Submission ID:** 1911966901

File name: ICCED 2020 Muslih.pdf (451.45K)

Word count: 3659

Character count: 20546

## Implementation of Impact Zachman Framework on Internship Architecture Data Management

1st Muhamad Muslih
Department of Information System
Nusa Putra University
Sukabumi, Indonesia

muhamad.muslih@nusaputra.ac.id/ https://orcid.org/0000-0002-5287-7141

13 4th Susanti
Department of Information System
Nusa Putra University
Sukabumi, Indonesia
susansusanti3625@gmail.com

2<sup>nd</sup> Deuis Nurjanah Department of Information System Nusa Putra University Sukabumi, Indonesia Deuisnurjanah88@gmail.com

5<sup>h</sup> M. Anton Permana

Department of Computer Science

Nusa Putra University

Sukabumi, Indonesia

anton.permana@nusaputra.ac.id

T<sup>h</sup>Jelita Asian

Department of Computer Science

Nusa Pura University

Sukabumi, Indonesia
jelita.asian@nusaputra.ac.idl

3<sup>rd</sup> Fuji Siti Fauziah Department of Information System Nusa Putra University Sukabumi, Indonesia Fuji.fauziah420@gmail.com

6<sup>h</sup> Carti Irawan

Department of Computer Science

Nusa Putra University

Sukabumi, Indonesia

carti.irawan@nusaputra.ac.id

Abstract-The quality of the internship activities can contribute to the participants as experiences it can be used as provisions for student self-development. The Good management consistency needs to be done by the school, so the implementation of the apprenticeship can run as well and provide valuable experience. Moreover, good management certainly requires careful and measured planning. The preparation of participants have to able to adjust the conditions of the internship before implementation needs to considered, so the participants can adaptation with the new environment. The Architectural modeling have to be able on handling the apprenticeship management system on the create right model on solving problem. Through out the Framework test results applied to the apprenticeship data management model, the Zachman Framework which was applied in the development of the apprentice management system architecture model proved to able a positive solution for the implementation of the apprenticeship model. This is determined based on the results of user testing where 73.79% expressed satisfaction with the internship service that is the correlation value between the variable X to Y has a degree of closeness of 0.512 which has a strong meaning.

Keywords— Framework Zachman, Internship Program, Data Architecture

#### I. INTRODUCTION

Data management model in a more informative form that is in the form of precise information, before processing the data it is necessary to collect the data needed so that the information produced is precise and relevant [1]. Data management systems that are timely, relevant and accurate to achieve the right information according to the objectives are very important to be implemented in various institutions to facilitate the management [2].

Institutions such as schools are institutions where social interaction occurs both interactions between students and interactions between institutions because it is the right information that needs to be done by the institution [3 One

of the activities undertaken by the vocational school in Indonesia which is industrial work practices or internships carried out in an industrial environment following the vocational courses taken by students at the origin of their school [4]. Processing data and information on relevant industry work practices is certainly very much needed to fmd the right place that is obtained quickly, efficiently and effectively. The architecture model in the integrated apprenticeship data management can be a solution to the problem that has been happening all this time, with an enterprise architecture that can accommodate the needs of the internship modeling business system process [5]. John Zachman 1987 is a tool that was developed to portray organizational architecture from various perspectives and aspects, so that an overall organizational picture is obtained in the apprenticeship management model[6].

#### II. RELATED STUDIES

#### A. Framework Zachman

Zachman Framework is an architectural framework that is widely known and used in the development of system modeling. The Zachman Framework was used by enterprise data architect experts in 1987 since Zachman first published the framework description article in the IBM System Journal that year.[23].

	Why	How	What	Who	Where	When
Contextual	Goal List	Process List	Material List	Organizationa Unit & Role List	Geographica Locations List	Event List
Conceptual	Goal Relationship	Process Model	Entity Relationship Model	Organizationa Unit & Pole Pel. Model	Locations Model	Event Model
Logical	Rules Diagram	Process Diagram	Data Model Diagram	Pole relationship Diagram	Locations Diagram	Event Diagram
Physical	Rules Specification	Process Function Specification	Data Entity Specification	Role Specification	Location Specification	Event Specification
Detailed	Rules Details	Process Details	Data Details	Role Details	Location details	Event Details

Fig. 1. Framework Zachman

Zachman's first six perspective dimensions describe it in the following lines:

- The Planner perspective (Scope Context)
   A list of the scope of explanation of business elements recognized by the strategists as the theorists who set objects in the discussion such as the background of the scope and objectives of the enterprise
- The Owner Perspective (Business Concept)
   The semantic model of business connectivity
   between business components defined by the executive leadership as the owner, defines the shape of the product / business model
- The Designer Perspective (System Logic)
   More detailed logic models that contain the needs and design boundaries of the system are represented by architects as designers
- The Builder Perspective (Technology Physics)
   A physical model that optimizes design for specific needs within specific technological constraints, people, costs and timeframe specified by the engineer as the builder
- The Implementer Perspective (Component Assemblies)
   Specific technology, about how components are assembled and operated, is configured by the technician as the implementer
- The Participant Perspective (Operation Classes)
   System real-life events that are used by real people are used by technicians as participants.

Whereas in the second dimension, each perspective issue requires a different way to answer the fundamental questions: who, what, why, when, where, and how. Where every question requires answers in a different format. In this dimension, Zachman describes each fundamental question in the form of a column/focus.

1. What (data column)

Material used to build the system (inventory set)

2. How (function column)

Carry out activities (process transformations)

3. Where (network column)

Location, topography and technology (network nodes).

4. Who (person column)

Rules and organization

5. When (time column)

Events, cycles, schedule (time periods)

6. Why (destination column)

Purpose, motivation and initiative (motivation reason)

#### B. Related Research

- Application of the Zachman Framework to the Architecture of Operational Data Management (Case study of SBU Aircraft Services, PT. Dirgantara Indonesia) [25]. It is stated that this Zachman Framework in the case of SBU data management faces problems in executing various applications that are not integrated. With various constraints and conditions, it must continue to improve business performance and interact with its partners and consumers. With this framework applied, it is focused on the perspective of enterprise-scale data and is applied to operational data management. From the results of modeling the data architecture using the framework approach, it can provide significant input for management to prepare for data integration in the future. From this research, there is a similarity of the framework, namely (Zachman Framework which was first published by John Zachman) while in the difference lies in the problem object, namely in the study the problem studied is the management of operational data in a company, while in the research to be a careful writer is the management student data.
- Analysis and design of information systems for new student admission and payment of SPP using the Zachman Framework [26]. stated that the research can produce and design information systems that can process data at the time of new student admission and payment of spp, and can be used as a foundation for developing the school system so that data can be integrated, and improve performance to perform task completion services well. It is known that in this study there are similarities of research from student data, then there are differences in this study only apprenticeship data.
- Modeling the architecture of academic information systems in high school and Bosko Semarang with the Zachman framework [27]. It is said that the Zachman framework produces a blueprint (blueprint) that can model academic information systems in a good, structured, and integrated manner. In this study, the academic information system process while in the research will only be done internship data from registration, implementation, to reporting internships.

#### III. RESEARCH METHOD

#### A. Data Analysis

To calculate the magnitude of the degree of relationship between variables, the author uses Rho Spearman (rs). To calculate Rho Spearman, each variable must be ranked first from the smallest to the largest. The general form of Rho Spearman is as follows according to (Bambang S.Soedibjo 2005: 154).

To find out how much the contribution or role of variable X to variable Y, the determinant coefficient is used, with the following formula:

#### r = Koefisien korelasi

#### KD = Koefisien determinasi

Problem Analysis Method In this study, enterprise architecture is analyzed using the Zachman Framework with the perspective of Planner (Scope), Owner (Business Model), Designer (System Model), and Builder (Technology Model). The relationship between the Framework and enterprise architecture is a Framework can be used to determine whether an enterprise architecture methodology includes all aspects of an enterprise architecture or what aspects can be fulfilled by an enterprise architecture methodology. Data and information obtained from observations, interviews, and questionnaires are analyzed and then poured into a two-dimensional matrix of the Zachman framework to obtain an overview of the

system to be built according to the needs of enterprise architecture, to achieve the enterprise.

#### B. Instrumentation

In facilitating the research and to be more focused on the goals and objectives of the study, the variables used in this study are the independent variables (independent variables) as the X variable is the Zachman Framework Architecture Model and the dependent variables (dependent variables) as the Y variable is the Data Management System Student.

TABLE I. OPERATIONAL RESEARCH VARIABLES

Variable	Definition	Perspective	Dimension	Quation	Item Number
Architecture Zachman	Zachman framework is a	Planner	<ol> <li>Data</li> <li>Funtion</li> </ol>	Application mechanism rules	1
Framework base on web (X)	framework or framework created		<ol> <li>Network</li> <li>People</li> </ol>	b. Important program in the field of study	2
	by John Zachman that was created to obtain a broad enterprise		5. Time	c. Class 2 students become the main priority in carrying out an internship	3
	architecture			d. Meet the needs in contributing to the world of work	4
				e. An internship program is implemented at the beginning of the year	5
Student data management system Y)		Owner	<ol> <li>Data</li> <li>Function</li> <li>Network</li> <li>People</li> </ol>	a. Information system services that are automated with information technology	6
			5. Time	b. System that can help complete the job properly	7
				c. Procedure that explains the flow of services in apprenticeship activities	8
				d. Data Input System	9
			5	e. Ability to adapt to services	10
		Designer	1. Data	a. User friendly management	11
			<ol> <li>Function</li> <li>Network</li> </ol>	b. Field curriculum that performs data input	12
			<ol> <li>People</li> <li>Time</li> </ol>	c. Relevant industry information	13
				d. Training process	14
			5	e. Journal Book	15
		Builder	<ol> <li>Data</li> <li>Function</li> </ol>	a. Data services are held by the committee	16
			<ol> <li>Network</li> <li>People</li> </ol>	b. Deadline for report preparation	17
			5. Time	c. Needs Designing	18

	d. Implementing schedule	19
	e. Actual management	20

#### IV. RESULT AND DISCUSSION

#### A. Evaluate the questionnaire

Evaluate the results of the questionnaire test regarding the data management system of internship students with the Zachman framework.

Classification	on of respondents	90	
	Category	amount	total
Gender	Male	30	
	Famele	30	60
	Educational staff	5	
Status	Educational non staff	5	
	Student	50	60

The questionnaire method used is a closed method, in which respondents are asked to answer questions and answer by choosing from several alternatives given. The calculation of the score of each respondent uses a Likert scale that is the answer given a score of 1 (one) is the same as strongly disagreeing up to the number 5 (five) means strongly agree. From the questionnaire filled out by respondents, will be processed on the SPSS application version 21.0 and performed a frequency test on the user's answer.

TABLE III. TEST SAMPLE FREQUENCY OF USER ANSWERS (X...)

	Frequency	Percent	Valid Percent	Curmulative Percent
Valid Disagree	1	1,7	1,7	1,7
Doubtful	2	3,3	3,3	5,0
agree	25	41,7	41,7	46,7
Strongly agree	32	53,3	53,3	100,0
Total	60	100,0	100,0	

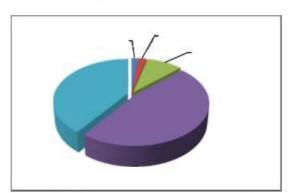


Fig. 2. Recapitulation of Respondents For Variable X

From the recapitulation of respondents' answers the highest answer 47% of respondents answered agree, 9% of respondents answered doubtfully, and 40% of respondents

answered strongly agree, 2% of respondents answered disagree and 2% of respondents. While those who answered strongly disagreed. Most respondents answered agreeing to

87% of respondents answered agreeing from (47% of respondents agree + 40% of respondents strongly agree))

that the pattern of developing Zachman framework using Web access that is applied to making the apprentice student data system has a very good impact.

TABLE IV. SAMPLE FREQUENCY OF USER ANSWERS (Y ...) BUILDER / TECHNOLOGY MODEL

		Frequency	Percent	Valid Percent	Curmulative Percent
Valid	Not satisfied	2	3,3	3,3	3,3
	Doublful	7	11,7	11,7	15,0
	Angree	36	60,0	60,0	75,0
	Strongly	15	25,0	25,0	100,0
	Total	60	100,0	100,0	

On the page, students can apply for an internship From the frequency table for the variable Y with 6 indicators namely regarding the function of student data management system Internship to users who are involved in the system. A total of 60 respondents representing school students were given a questionnaire, and this data became data that would be input in data processing using SPSS version 21.0, the following is a recapitulation of respondents' answers, more clearly found in the figure.

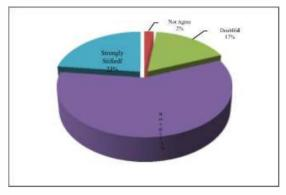


Fig. 3. Recapitulation Of Respondents For Variable Y

From the recapitulation of respondents' answers, the highest answer 58% of respondents answered satisfied and 23% of respondents answered, the total overall respondents answered satisfied by 81% of (58% of respondents answered satisfied + 23% of respondents answered very satisfied) that the apprenticeship student data management system applied quite well it was illustrated by respondents

who answered 23% were very satisfied with the service system of apprenticeship student data management. While some respondents answered doubtfully by 17%, respondents answered dissatisfied 2%, meaning that the student data management system applied in there was still a lack of information systems that needed to be developed to answer all user needs.

#### B. Measure the correlation

Measure the correlation of the degree of relationship between Variables X and Y of the questionnaire on student data management with the web-based Zachman Framework

8		Framewrok Zachman	Intership Data Manajemen
Spearman's Framewro		1.000	.512
	Sig. (2-tailed)		.000
	N	60	60
Intrenship Program	Correlation Coefficient	.512	1.000
	Sig. (2-tailed)	.000	
I	N	60	60

TABEL V. ANALISIS KORELASI

Based on the results of the analysis with the Spearman's rho test as in the table above, it can be seen that the correlation value between the Zachman Framework (Variable X) implemented in the Student Data Management System (Variable Y) obtained a correlation coefficient of r = 0.512, this value is between the values 0.51 - 0.75, which means the level of strength of the relationship (correlation). is strong enough, the correlation coefficient value is positive = 0.5 12 so that the relationship between the two variables is one-way (the type of unidirectional relationship), meaning that if the application of the Zachman Framework with the Web implemented in the Internship Data Management System the better it will have a good impact on the Internship Data Management System. The contribution of Variable X to Y can be seen based on the coefficient of determination (Kd) as follows:

 $Kd = r^2 \times 100\%$ 

 $Kd = (0.512) 2 \times 100\%$ 

Kd = 26.21%

The coefficient of determination (Kd) shows the amount of contribution from the variable (X), namely the Zachman Framework Architecture Model with the Web implemented in the Internship Data Management System (Y) of 26.21% while the remaining 73.79% is influenced by other variables outside Zachman Framework architecture variables.

#### B. Matrik Zachman

TABLE VI. ZACHMAN METRIX INTERNSHIP

	Data	Process	Network Local	People	Time
	Student data, data of students who took part in internship s, company data	Intrenshi p Activity	Admin		Input report students who are follow the intrenship activities presence, report card grades, follow process training
Concept ual/busi ness proses	usecase	A descriptio n of the process that occurred	Network Location	List of units people internal or which is related	Time schedule Devlopments System
Logical/ system model	class diagram	Activiy diagrm	The design network proposal	eople Assigned For development	Schedule details System model design
Physical /technol ogy model	Relasi table	Sequenc e diagram	Desain Network	interface aplikasi	Schedule details System model design

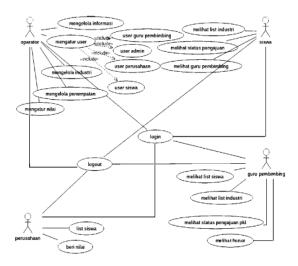


Fig. 4. Implementation of Use Case Modeling

#### V. Conclusions

In applying to the system with the Zachman Framework, it must describe in detail the columns and rows in the Zachman matrix so that the system can be fully depicted from various points of view. The filling of each cell must be consistent with various points of view, because if it is not

consistent then the Zachman framework will produce a normal view of an organization. Apprenticeship data management model with the Zachman Framework using web access makes the level of user satisfaction increase with a percentage of 81% of respondents said they were satisfied (58% of respondents answered satisfied + 23% of respondents answered very satisfied) this was obtained from the questionnaire answers distributed by the author to students and school teachers who use the data management system for street students, based on the correlation analysis of the Zachman Framework model implemented in the apprenticeship management system with a correlation value of 0.512 this value is in the range 0.51 - 0.75 meaning that the degree of closeness of the correlation coefficient is strong enough this means that if the application of the Zachman framework is implemented in the apprenticeship data management system the better it will have a good impact on the apprenticeship data management system at the school's institution. Contributions made from the correlation value based on the coefficient of determination of 26.21% are influenced by the other variables.

#### REFERENCES

- [1] Isnawati (2013), pengolahan data dalam system informasi anajemen, diakses pada tanggal 03 Mei
- [2] Undiksha.2017. system pengolahan data dan sim. https://tenayamedia.wordpress.com diakses pada tanggal 12 Agustus 2017.
- [3] Admodiwiro. Soebagio, Manajemen Pendidikan, Jakarta: PT Ardadizya, 2000:37.
- [4] Nirmawati, implementasi praktek dalam meningkatkan tenaga kerja siap pakai pada SMK Negeri 2 Kota banda aceh. Unsyiah Vol 6, No 2 2012
- [5] Nugroho. Dkk "lima metode perencanaan strategis system informasi teknologi informasi untuk pengembangan E-Government", Yogyakarta: 2014
- Budi Erwin Setiawan, Pemilihan EA Framework, Yogyakarta: ISSN 1907-5022, 20 Juni 2009.
- [7] M. Young, The Technical Writer's Handbook. Mill Valley, CA: University Science, 1989.
- Arifm, "analisa dan perancangan system informasi praktek kerja lapangan pada instansi/perusahaan", Volume 5, Nomor 1, April 2004. ISSN :2252-4983
- [9] Ati, s dkk (2014). "pengantar konsep informasi data, dan pengetahuan" modul ASIP4204. Hlm, 32:3
- [10] FA arianta, 2012. "pengertian pengelolaan data" sir.stikom.edu
- [11] Sutahri, Tata, Sistem Informasi Manajemen, Yogyakarta: Andi Publisher, 2005:21.
- [12] Jogiyanto, H.M.2008. "Pedoman Survei Kuesioner, mengembangkan esioner, mengatasi bias dan meningkatkan respon". Yogyakarta : BPFE- YOGYAK ARTA
- [13] Jogiyanto, analisis dan desain system informasi, iv, Yogyakarta: Andi offset 2010:34
- [14] Anggadini, Sri Dewi. "Analisis Sistem Informasi Manajemen Berbasis Komputer Dalam Proses Pengambilan Keputusan". Majalah Ilmiah UNIKOM Vol.11.No.2
- "Sistem Pendukung Entin., S.KOM,M.KOM. [15] Martiana, Keputusan Manajemen". Surabaya: Politeknik Elektronika Negeri
- [16] Amalia Dina, "pengertian, fungsi dan unsur-unsur manajemen" diakses pada tanggal 09 November 2017
- Yuniarto, rahman Sistem informasi manajemen malang UB: 2003
- [18] Janner, Simarmata, Rekayasa Perangkat Lunak, Yogyakarta: Andi, 2010:47
- [19] Sidik, Betha, Pemrograman Web dengan PHP, Bandung: Informatika, 2012:4,72,333.
  [20] framework, Bali, Konfrrensi National Sistem dan Informatika,
- KNS&I 11-064

- [21] Widodo, A., P., 2010, enterprise architecture model untuk aplikasi government, jurnal masyarakat Informatika, ISSN: 2086-4930
- Jurnal. Budi, Erwin pemilihan EA Framework SNATI 2009. Yogyakarta: 20 Juni 2009
- [23] ardhi beniyanto perbandingan enterprise arsitektur https://ardhibeniyanto.wordpress.com di akses pada tanggal 23 november 2012
- [24] zachman framework, bennysulemanegara wordpress.com diakses pada tanggal 03 oktober 2010
- Whitten dan Bentley, System Analysis and Design Methods, 7, Newyork: McGraw-Hill, 2007: 371
- [26] Rosmala Dewi, dan Falahah, Penerapan Framework Zachman pada Arsitektur Pengelolaan Data Operasional (Studi kasus SBU Aircraft Services, PT. Dirgantara Indonesia, Vol.7, no21, Yogyakarta: 19 Juni
- [27] Adhani Mentari, DKK, Anlisa dan Perancangan Sistem Informasi Penerimaan Siswa Baru dan Pembayaran SPP Menggunakan Zachman Framework, Vol.5, Palembang: 2015
- Sinta Sari Wellia, dan Maria Alfonsa, Pemodelan Enterprise Architecture Sistem Informasi Akademik SMA PL Don Bosko Semarang dengan Framework Zachman, Vol.10, No.10, Semarang: Juli 2010
- [29] Ngurah Wira, DKK, Sistem Informasi Manajemen Praktek Kerja Lapangan Berbasis Website (Studi kasus Program Studi Sistem Informasi Universitas Dhyana Pura Bali), Vol.3, No.1, Bali:2017
- Suharyono, dan Moch.Amien, pengantar Filsafat Geografi, Jakarta: Rineka Cinta, 2013.
- [31] agus, slameto., Dkk penerapan 36 sel zachman framework dalam perancangan system informasi laboratorium, jurnal telematika vol.5 no.2 agustus 2012 issn 1979-925
- M. Muslih et al., "Marketing strategy with linier regression to the interest of new students," 2017 International Conference on Computing, Engineering, and Design (ICCED), Kuala Lumpur, 2017, pp. 1-5.
- [33] Sugiyono, Metodologi Penelitian Kualitatif, R&D, Bandung: ALFABETA, 2013. Kuantitatif dan
- M. Muslih et al., "Developing Smart Workspace Based IOT with Artificial Intelligence Using Telegram Chatbot," 2018 International Conference on Computing, Engineering, and Design (ICCED), Bangkok, Thailand, 2018, pp. 230-234.

### ICCED 2020 Muslih.pdf

**ORIGINALITY REPORT** 

SIMILARITY INDEX

12% **INTERNET SOURCES**  **PUBLICATIONS** 

STUDENT PAPERS

**PRIMARY SOURCES** 

www.ijrte.org

Internet Source

Submitted to East Carolina University

Student Paper

M Irfan, W B Zulfikar, C N Alam, D Saadillah M, R S Fuadi. "Conceptual model of executive information system data (A Case Study at The State Islamic University of Sunan Gunung Djati Bandung)", IOP Conference Series: Materials Science and Engineering, 2018

**Publication** 



Somantri, Rangga Turnadi, Erwin Gunawan, Yana Mulia. "Tsunami Evacuation System with Cluster Method And Dijkstra Algorithm Based Mobile Application In Palabuhanratu, West Java, Indonesia", 2020 6th International Conference on Computing Engineering and Design (ICCED), 2020

0/6

Publication

downloads.erikproper.eu

6	Sersc.org Internet Source	1 %
7	Submitted to INTI International University Student Paper	1%
8	Submitted to Vels University Student Paper	1%
9	Submitted to Roehampton University Student Paper	1 %
10	www.researchgate.net Internet Source	1%
11	garuda.kemdikbud.go.id Internet Source	<1%
12	cscis.nu.edu.sa Internet Source	<1%
13	docplayer.net Internet Source	<1%
14	Diana Kusriyanti, Budi Matuwi, . Supriyantoro. "Readiness Analysis of Electronic Medical Record Implementation at Dinda Tangerang Hospital Using Correlational Method", European Journal of Business and Management Research, 2021 Publication	<1%
15	ijicc.net Internet Source	<1%

16

Edi Irawan, Teddy Mantoro, Media A. Ayu, Jelita Asian. "Multi-Faces Recognition in Crowd Using Support Vector Machine on Histogram of Gradient", 2020 6th International Conference on Computing Engineering and Design (ICCED), 2020

<1%

Publication

17

vital.seals.ac.za:8080

Internet Source

<1%

Exclude quotes Off

Exclude matches

Off

Exclude bibliography Or

## ICCED 2020 Muslih.pdf

GRADEMARK REPORT	
FINAL GRADE	GENERAL COMMENTS
/0	Instructor
PAGE 1	
PAGE 2	
PAGE 3	
PAGE 4	
PAGE 5	
PAGE 6	